## Pay for parking on your phone in 5 easy steps





1. Open the RingGo app, or download for free if you haven't already got it.



2. Log in with your RingGo details, or register as a new user.

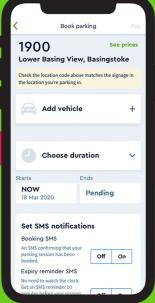


3. Select your location by entering the 3-6 digit number shown on the parking signs.

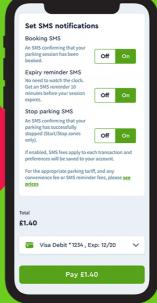




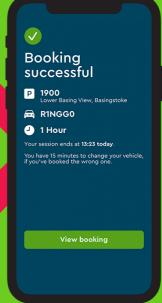




4. Enter your number plate and choose how long you'd like to park for. Remember, you can extend this later.



5. Choose to add any handy parking reminders you need, then just tap to pay.



And you're good to go! We've saved your details so next time, you can park even faster.



